

TABLE OF CONTENTS

PLEASE PROPERLY

SORT YOUR TRASH

SEIKA TOWN

COOKING

AND HEALTH

TOWN NEWS & EVENTS

TOWN/SISTER

CITY NEWS

TRAFFIC NEWS

2

3

8





Seika's English Language Newsletter No. 350 October 2024

Please Properly Sort Your Trash

A Friendly Reminder

The combustible waste that is produced within the city is being handled with safety and stability by Environment Forest Center - Kizugwa. When trash besides combustible waste is thrown away, it is thought to impact the incinerator's functionality and lifespan.

For example, in a situation where incombustible waste like bottles and cans are mixed in, it cannot completely incinerate the garbage and leaves residue behind. In the case of wire and wire gauges, it wraps up other trash and creates a mound left over when burned, clogging up the inside of the machine at the emission stage of the process.

Also, in situations where thermometers, blood pressure machines, etc. containing mercury are mixed in, it is assumed to influence the disposal of exhaust gas and forces an emergency stop of the incinerator.



Remaining trash mound with incombustible trash and wire mixed in.



"This Trash Cannot be Collected" warning seal that will appear on incorrectly sorted trash.

When Throwing out Trash



Seika Town Mascot

KYOMACHI SEIKA

"Everyone, let's all sort our trash properly!"

Please check and confirm the area's trash separation and collection days. In situations where, for several reasons, the trash couldn't be collected (like the wrong trash was thrown out on the wrong day, etc.), a warning seal like the one printed above will be stuck onto the bag and left there as is.

The remaining trash that was not collected should be brought back home by the person who threw it out, correctly fixed, and the warning seal either ripped off or crossed out with an X mark, etc. in order for the garbage man to understand when collecting it the next time. Thank you for your cooperation.



Seika Town Traffic News



Operation of the "Seika Kururin Bus" Community Bus will begin in the town, and the initiative for inner-town public transportation environmental reforms, current initiative state-of-affairs, and more will be shared in "Seika Town Traffic News" for everyone. This time, we are once again informing you about the operation time-table starting in October for the "Seika Kururin Bus."

About the Revised Seika Kururin Bus Time Table (October 1st, 2024)

From October onward, the information about the Seika Kururin Bus has changed following the start of the Demand Public Transportation service. The reasoning for the changes are as follows:

- ① To make everyday use of the bus easy, earlier service ending times and shortened intervals between operation during the day will be changed.
- 2 When using the bus for Kashinoki-en, the arrival and departure times will be changed to fit the coming and going of users.
- ③ Earlier arrival and departure times for the first departure at Yamadagawa station will be changed for ease of use in the mornings.

The operation time-table after the changes are as shown below.

Hosono Station West Gate	7:47	9:47	11:57	13:17	15:17	16:17
Town Hall/Library	7:50	9:50	12:00	13:20	15:20	16:20
Minamiinayazuma	7:51	9:51	12:01	13:21	15:21	16:21
Minansho	7:52	9:52	12:02	13:22	15:22	16:22
Kashinoki-en	-	9:55	12:05:00	13:25	15:25	16:25
Seikadai	7:54	9:58	12:08	13:28	15:28	16:28
Seikadainishi	7:55	9:59	12:09	13:29	15:29	16:29
Apita/Kohnan	7:57	10:01	12:11	13:31	15:31	16:31
Keihanna Plaza	8:00	10:04	12:14	13:34	15:34	16:34
Higashibataguchi	8:04	-	-	-	-	-
Higashibata	8:05	-	-	-	-	-
Higashihikari Elementary School	8:10	-	-	1	-	-
Hikaridai Community Hall	8:12	10:07	12:17	13:37	15:37	16:37
Hikaridai Minami	8:13	10:08	12:18	13:38	15:38	16:38
Zakuro	8:16	10:11	12:21	13:41	15:41	16:41
Inuidani	8:20	10:15	12:25	13:45	15:45	16:45
Seika Minami Middle School	8:22	10:17	12:27	13:47	15:47	16:47
Iketani Park	8:23	10:18	12:28	13:48	15:48	16:48
Sakuragaoka	8:24	10:19	12:29	13:49	15:49	16:49
Inuidani	8:28	10:23	12:33	13:53	15:53	16:53
Hikarigaoka Kindergarten	8:29	10:24	12:34	13:54	15:54	16:54
Yamada	8:30	10:25	12:35	13:55	15:55	16:55
Yamada Takahashi	8:31	10:26	12:36	13:56	15:56	16:56
Yamadagawa Station	8:35	10:30	12:40	14:00	16:00	17:00
Yamadagawa Station	8:52	11:02	12:17	14:17	15:17	17:12
Yamada Takahashi	8:54	11:04	12:19	14:19	15:19	17:14
Yamada	8:55	11:05	12:20	14:20	15:20	17:15
Hikarigaoka Kindergarten	8:56	11:06	12:21	14:21	15:21	17:16
Inuidani	8:57	11:07	12:22	14:22	15:22	17:17
Sakuraoka	9:01	11:11	12:26	14:26	15:26	17:21
Iketani Park	9:02	11:12	12:27	14:27	15:27	17:22
Seika Minami Middle School	9:04	11:14	12:29	14:29	15:29	17:24
Inuidani	9:06	11:16	12:31	14:31	15:31	17:26
Zakuro	9:09	11:19	12:34	14:34	15:34	17:29
Hikaridai Minami	9:12	11:22	12:37	14:37	15:37	17:32
Hikaridai Community Hall	9:14	11:24	12:39	14:39	15:39	17:34
Higashibataguchi	-	-	-	-	-	12
Higashibata	-	-	-	-	-	-
Higashihikari Elementary School		-	-		-	-
Keihanna Plaza	9:17	11:27	12:42	14:42	15:42	17:37
Apita/Kohnan	9:20	11:30	12:45	14:45	15:45	17:40
Seikadai Nishi	9:22	11:32	12:47	14:47	15:47	17:42
Seikadai	9:23	11:33	12:48	14:48	15:48	17:43
Kashinoki-en	9:27	11:37	12:52	14:52	15:52	24
Minansho	9:28	11:38	12:53	14:53	15:53	17:45
Minamiinayazuma	9:29	11:39	12:54	14:54	15:54	17:46
Town Hall/Library	9:31	11:41	12:56	14:56	15:56	17:48
Hosono Station West Gate	9:35	11:45	13:00	15:00	16:00	17:52

Cooking and Health



Let's learn how to make **Dried Young Sardine Crispy Toast** with this recipe from Seika Town Diet Improvement Association Asunaro-kai!

Ingredients (Two Servings)

Bread2 slicesButter or Margarine4 teaspoonsDried Young Sardines3 tablespoons (12 grams)

Instructions

- 1 Spread the butter or margarine on top of the bread slices.
- 2 Place the dried young sardines on the top of the bread from Step 1.
- 3 Put in the toaster and cook for 3 minutes.



Scan here for Recommended Breakfast Recipes



Nutrition Education Tip No. 52

"Dried Young Sardines' Nutritional Value" Dried young sardines contain around 5 times the amount of calcium milk has, and during growing periods, intaking a sufficient amount of calcium makes healthy bones and teeth. Bone density reaches its' peak at around 20 years old and maintains itself until around 40 years old, but gradually decreases after. In order to prevent bones breaking, it is important to accumulate bone density during growth periods as much as possible.

Nutrition Information (per serving)

Calories	307 kcal	Calcium	39 mg
Protein	10 grams	Dietary Fiber	4.0 grams
Fat	11.5 grams	Sodium	1.5 grams

Healthy Diet, Healthy You

What is a "Healthy Diet, Healthy You" Participating Store?

Restaurants participating in the Healthy Diet, Healthy You project serve dishes that use plenty of vegetables and are low in sodium, disclose calorie information, and food allergy information for their entrees, and actively participate in improving the health of people living in Kyoto Prefecture.

Participating restaurants have this purple sign posted somewhere in their establishment.

This restaurant lists which of the seven most common allergens are contained in each product.

Participating Restaurant

Le Patissier Yamada

Address: Hikaridai 9 chome 8-8 (1st Floor) Tel: 95-0555 Hours: 9:30 a.m. - 7:00 p.m.

Closed: Tuesdays (Open during national/substitute holidays)



Please note that business hours are subject to change and there maybe be temporary closures as well. For more information about hours and dates of operation, please contact the restaurant.

Town News



Participants

R_{eceive an}

Eco-bag!

Let's All Decrease our Food Waste!

Food Waste is food that is still able to be eaten but is thrown out. The town is working to reduce trash and promote recycling, and joint research with Kyoto Prefectural University has found that reducing food waste at home is incredibly effective reduction method. A Food Waste Reduction Campaign in Seika Town will occur during October and November, the months included in Food Waste Month. This is an opportunity to learn about food waste, so will you try to reduce individual family's food waste?

Campaign Details

Part 1 Let's Organize the Fridge Once a Week!

You can reduce food loss by periodically organizing your refrigerator.

"3 Tips for Refrigerator Organizations"

- 1. **Prioritize using ingredients that** bruise/damage easily!
- Place ingredients you will use soon at eye-level! 2.
 - Before grocery shopping, check your fridge! 3.

Submit Ideas on How to Part 3 **Reduce Food Waste!**

Please submit your ideas on how you practice food waste reduction with your family. Strategies for refrigerator rules, placing food with the closest expiration date in front, separating food into categories, placing food that has been used in obvious places, etc. are some examples from last year. Submission Period: Tuesday, October 1st - (received by) Friday, November 29

Entry Qualifications:

1. Must reside in Seika Town

2. Must agree to let the submitted ideas be used in any future education purposes concerning food loss.

How to Submit: Please fill out the necessary items on the application form and submit it via. e-mail, postal mail, or at the Environmental Promotional Division counter.

*Application form can be downloaded from the town homepage or received from the Environment Promotion Division Counter. Inquiries: Environment Promotion Division Resource Recycling System (Town Hall 3rd Floor) 〒619-0285 (Address Entry Unnecessary) TEL: 95-192 kankyo@town.seika.lg.jp

Submit Photos of Your Part 2 **Reorganized Refrigerator!**

We are collecting the before and after photos of family's reorganized refrigerators.

Submission Period: Tuesday, October 1st - (received by) Friday, November 29

Entry Qualifications:

- 1. Must reside in Seika Town
- 2. Must agree to let the submitted pictures be used in any future educational purposes concerning food waste.

How to Submit: Please fill out the necessary items on the application form and submit it along with the before and after photos taken of your refrigerator organization. (via. e-mail, postal mail, or submit at the Environmental Promotional Division counter.)

Part 4 Help with the Food Drive!

During the campaign, to reduce food waste and effectively use food, a food drive will be held. Please bring food that has not been used. The food brought here will be distributed to food drives around the town and individual families will be able to receive it. There will also be a booth at Seika Matsuri, held on November 17th, so we appreciate your cooperation.

Places Accepting Donations:

Environment Promotion Division (3rd Floor) - during business hours on weekdays 8:30 a.m. -5:15 p.m. (excluding 12:00 p.m. -1:00 p.m.)

Kakinoki-en - Tuesday-Saturday from 8:30 a.m. - 5:15 p.m. (excluding 12:00 p.m. - 1:00 p.m.

Accepted Food Items: can store at room temperature, expiration date is clearly printed and at least one month until expiration date, and must be unopened and undamaged *Homemade processed foods, and alcohol are not allowed.

Town Events

Keihanna Music Festival 2024

Date & Time: October 13 (Sun.) 12:00 p.m. - 4:00 p.m. Place: Keihanna Plaza Main Hall Event Details: 18 chorus groups in the Keihanna and surrounding areas will perform beautiful melodies. From Seika Town, groups "Chorus Hana," "Chorus Seika," "Shouka Circle Uta · Uta · Uta," "Kyoyukirin," "Ruru ♪ Keihanna will perform. You can also enjoy a performance by wind instrument orchestra Berry's Keihanna.

Inquiries: Keihanna Society of Music and Culture/TEL: 93-1491 (Nakao-san)/Homepage https://heihanna-m.jimodofree.com/

Ikebana for Everyone

Date & Time: October 26 (Sat.) 2:00 p.m. - 3:30 p.m.

Place: Suikei-en Kanmitsurou

Capacity: max. 20 people

Event Details: An event where everyone can become familiar with flower arrangement culture and plants. No difficult flower arrangement rules. This event offers a valuable Japanese cultural activity you can't experience anywhere else.

Things to Bring: Bag for taking flowers home.

Fee: 1000 yen (park entrance fee included)

How to Apply: Call the Park Management Office

Suikei-en Special Nighttime Opening - Autumn Foliage Light-up - The "Water Mirror" Pond Reflecting the Foliage

Date & Time: Friday, Saturday, Sunday, and Holidays during November 3 - 24 from sunset

till 9:00 p.m. (Reception closes at 8:30 p.m.)

Will occur regardless of rain (Free entry November 3rd and 17th)

Place: Suikei-en

Event Details: Appreciate the beauty of the garden interwoven with gorgeous scenery of autumn leaves and waterfalls. When night falls, the waterfall stops and the pond becomes a water mirror with the red of the leaves reflecting on the surface. Please enjoy strolling in this dream-like night garden.

Fee: Park Entrance Fee

Seika Global Net's Cultural Understanding Course "Chikyukko Lecture"

- Earthquake! I don't know the language? What would you do? -

Date & Time: October 27 (Sun.) 1:30 p.m. - 3:30 p.m.

Place: Seika Town Hall Exchange Hall (Town Hall 2nd Floor)

Capacity: 40 people (children in the 4th grade and below requires guardian supervision) Event Details: A workshop where you can experience a simulation of being in a country where you do not understand the language during a natural disaster, think about foreigner's feelings and consider what we can do during a natural disaster.

How to Apply: During October 7-18, submit the "Chikyukko Application Form" on the Seika Global Net Homepage. Inquiries: Inquire from the Seika Global Net Homepage Contact Form





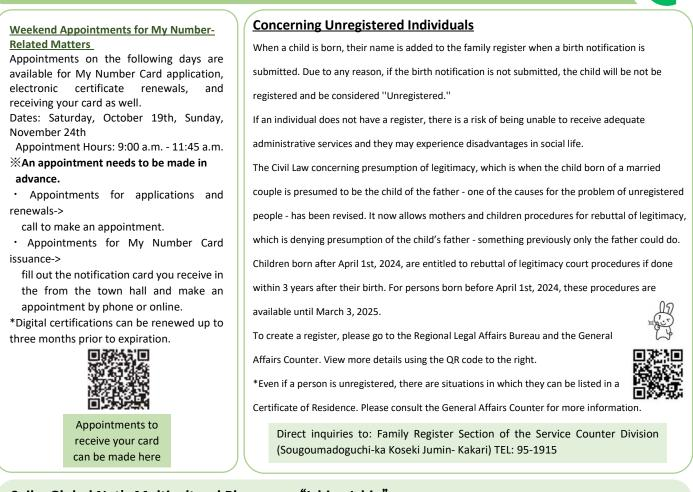






Town News





Seika Global Net's Multicultural Playgroup "Ichigo Ichie"

This is a playgroup for foreign and Japanese families who are raising children in southern Kyoto prefecture and northern Nara prefecture. Come meet families raising children who live in this area!

Various workshops including ones regarding parenting, information exchange, etc. in easy Japanese and English are offered. Come and join us! This will give you the opportunity to expand your circle of friends along with your children.

Ichigo Ichie events are held once every two months. For information regarding past and future events, please refer to the links below.

Facebook: https://www.facebook.com/sgnhiroba Instagram: https://www.instagram/com/ichigo_ichie_sgn/ Homepage: http://www.sgnhiroba.blogspot.com

Seika Global Net Japanese Learning Support

Would you like to study Japanese in a fun way? You can also talk about your living situation in Japan and experience different aspects of Japanese culture while making friends. Children can participate in the morning class. If you would like to join one of the classes, please scan the QR code and fill out the "contact form".

For those interested, please use this QR code



Classes

Japanese Learning Room

Tuesday: 10:15 a.m.- 11:45 a.m.

Japanese Class

Tuesday: 7:00 p.m. - 8:45 p.m.

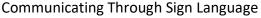
Location: Seika Town Hall Exchange Hall, etc.

Fee: 1000¥ for 6 months For more information, please scan the QR code to the right.



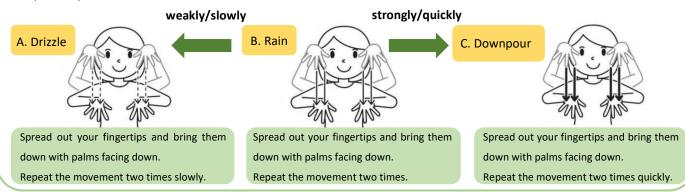


Town News



Sign language is often referred to as the language you can see. Not all individuals who have hearing disabilities use sign language, but we are introducing it as one way of communicating with these individuals. We hope that sign language will help to raise awareness of hearing disabilities.

(This month's sign language) There are vocabulary whose expressed meaning changes by changing the strength/weakness of the hand movements. In October, the word **"rain"** will be used to demonstrate. The sign language movement that represents **"rain"** is the base. If you do the same movement weakly or strongly, it becomes **"drizzle"** and **"downpour"** respectively.



Seika Town Facility Schedules

Soraku Emergenc	y Medical Clinic Schedule
-----------------	---------------------------

Date	Specialty	Date	Specialty
10/6 (Sun.)	Internal Medicine	11/3 (Sun.)	Internal Medicine
10/13 (Sun.)	Internal Medicine/Pediatrics	11/4 (Hol. /Mon.)	Internal Medicine/Pediatrics
10/14 (Hol. /Mon.)	Internal Medicine	11/10 (Sun.)	Internal Medicine/Pediatrics
10/20 (Sun.)	Internal Medicine/Pediatrics	11/17 (Sun.)	Internal Medicine
10/27 (Sun.)	Internal Medicine/Pediatrics	*Please call prior to visiti TEL:(0774-73-9988)	ing the Soraku Emergency Medical Clinic

11/4 (Hol.

/Mon.)

Health Center

Date	Time	Details		
10/9 (Wed.)	12:30 p.m	2-yr. 4 mon. Health Check (Toddlers born May 2022)		
10/24 (Thurs.)	12:30 p.m	3-4 mon. Health Check (Infants born June 2024)		
11/8 (Fri.)	12:30 p.m	3-4 mon. and 9-10 mon. Health Check (Infants born July 2024 & January 2024)		
11/11 (Mon.)	12:30 p.m	2-yr. 4 mon. Health Check (Toddlers born June 2022)		
11/12 (Tues.)	12:30 p.m	1-yr. 6 mon. Health Check (Infants born April 2023)		

Mukunoki CenterDateTimeDetails10/9 (Wed.)-Closed10/13 (Sun.)9:00 a.m.-
12:00 p.m.Hohoemi Sports Hiroba10/16 (Wed.)3:00 p.m.-5:00 p.m.Table Tennis10/23 (Wed.)-Closed

10:00 a.m. -

3:30 p.m.



	_
	7

2024 Seika Health and

Sports Exchange

Festival

Town/Sister City News

Norman City Held its 7th Annual "Porch Fest" Music Festival

The Miller Historic District in Norman, Oklahoma held its 7th annual Porch Fest. The festival featured over 40 local artist performances on 13 different house's porches which were used as stages. The festival was started in 2016 in Norman, and is run completely by volunteers. Residents offered their porches to be used as stages and musicians also volunteered to perform. T-shirt and merch sales went towards funding for city permits, barricades, etc. for the event. Around 700 people attended last year's festival, with the community looking forward to the event every year. There was a variety of genres and performers, ranging from jazz to American country music. Attendees brought their own lawn chairs

and enjoyed listening to the music.

About Our Sister City- Norman, Oklahoma

Seika Town has maintained a sister city relationship with Norman, a city in Oklahoma, USA, since 2005, and a friendly relationship through Kyoto Prefecture's sister state connection since 1985. The two municipalities work together to promote international exchange and cultural understanding to create more globally-minded communities.

Seika Town Office

Planning and **Coordination Division**

Kyoto-fu, Sōraku-gun, Seika-cho Minami-Inayazuma, Kitajiri 70

TEL: 0774-95-1900

FAX: 0774-95-3971

EMAIL: cir@town.seika.lg.jp

What to do if...

You have a question about something in Ichigo...

Call the Coordinator for International Relations at Seika Town Office if you have a question about any of the content featured in Ichigo. Also, if you know someone in Seika that would like to receive Ichigo in the mail please contact us!

You have a problem with life in Japan...

If you have any questions or problems concerning life in Japan not related to an article in Ichigo, please contact the Coordinator for International Relations at Seika Town Office. TEL: 0774-95-1900 FAX: 0774-95-3971 EMAIL: cir@town.seika.lg.jp or kikaku@town.seika.lg.jp (Planning and Coordinating Division)

Kyoto Prefecture Multilingual Daily Life Consultation Service

If you have any questions about housing, work, government processes, health, or any other aspects of daily life, try contacting the Kyoto Prefectural International Center (Kyoto-shi Minami-ku Higashikujo Shimotono Dacho 70 Kyoto Prefectural Exchange Plaza (Kyoto Terrsa) Third Floor East Wing). Consultations can be made in English, Japanese, Chinese, Vietnamese, Tagalog, and 15 other languages. TEL: 075-681-4800 Homepage: https://kpic.or.jp









On Tuesday, August 27, an "Uchimizu," or "Sprinkling Water" hands-on experience took place at Komada Nursery School.

27 4-year-olds and 28 5-year-olds participated and experienced "Uchimizu," an old practice

thought to help keep cool in the summer by sprinkling water in the garden or in front of the entryway, making the area feel cooler by taking the heat from the ground when the water evaporates.

The children utilized the remaining water from the pool by carrying it in buckets and used ladles and water guns. Everyone cooled down and was able to learn while having fun.



Rachel Nichols/OU Daily